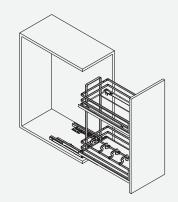
Pull-out two layer basket



Notes

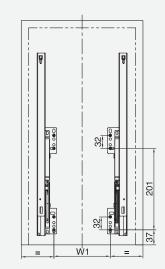
Accessory list

The standard dimensions for the cabinet are: depth 550mm, height≥650mm, cabinet thickness 16-18mm



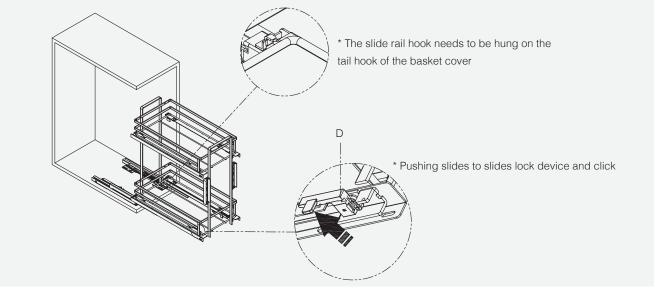
Accessory list				
	Item	No.	Qty.	
	Basket	А	1 pcs	
	Slides	В	1 set	
\bigcirc	Matt	С	2 pcs	
	Slides lock (Assembled)	D	2 pcs	
	Split rod (Assembled)	Е	1 pc	
e S	Plastic split piece (Assembled)	F	4 pcs	
(DI MARIA	Door connector	G	2 pcs	
*	M5x13	Н	4 pcs	
S	M5x15	I	2 pcs	
S	M5x20	J	2 pcs	
X	ST4x16	К	8 pcs	
	ST4x16	L	8 pcs	
Ś	Plastic dowel	М	8 pcs	
»	M4x10	Ν	4 pcs	

1. Drill holes in the cabinet bottom panel according to the required dimensions. Inserting (M) to drilling holes. Then, fixing slides by (K).



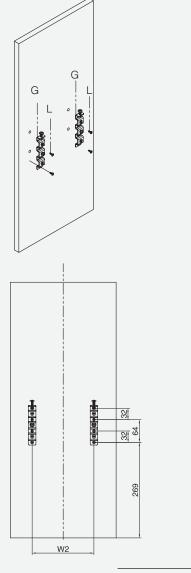
W1
139
239

2. Assembling basket with slides



4.Assemble front panel with basket and adjusted

5.Put (C); (E) and (G) on the basket



Product size	W1
300mm width	174
400mm width	274

